

QUARTERLY Deposit Trends

Domestic Deposit Liabilities

Q2 2018

Table 1. Deposit amount, level, and growth rate, end-June 2015 to end-June 2018

Bank Type	Deposit amount (in billion PhP)				(Incre	ease/(Dec	rease)	YOY growth rate		
	Jun-15	Jun-16	Jun-17	Jun-18	Jun-16	Jun-17	Jun-18	Jun-16	Jun-17	Jun-18
Total	8,585.4	9,638.1	11,003.0	12,133.4	1,052.6	1,365.0	1,130.4	12.3%	14.2%	10.3%
KBs	7,707.4	8,665.9	9,907.2	11,000.0	958.4	1,241.4	1,092.8	12.4%	14.3%	11.0%
TBs	742.8	823.6	933.9	963.8	80.7	110.3	29.9	10.9%	13.4%	3.2%
RBs	135.2	148.6	161.9	169.6	13.5	13.3	7.7	10.0%	8.9%	4.8%

Table 2. Deposit account, level, and growth rate, end-June 2015 to end-June 2018

Bank Type	Deposit account (in million)				(Incre	ease/(Dec	rease)	YOY growth rate		
	Jun-15	Jun-16	Jun-17	Jun-18	Jun-16	Jun-17	Jun-18	Jun-16	Jun-17	Jun-18
Total	49.3	52.4	55.3	59.6	3.1	2.9	4.2	6.3%	5.6%	7.7%
KBs	37.1	39.7	41.4	44.3	2.5	1.7	2.9	6.8%	4.3%	7.1%
TBs	6.1	6.2	6.6	7.1	0.1	0.4	0.5	1.3%	7.1%	7.4%
RBs	6.1	6.6	7.4	8.2	0.5	8.0	0.8	8.2%	12.1%	11.1%

BY BANK TYPE

The total amount of domestic deposits¹ went up by PhP1.1 trillion as of end-June 2018, representing an annual growth of 10.3% from PhP11.0 trillion a year ago to PhP12.1 trillion (**Table 1**). On a quarter-on-quarter basis, domestic deposits increased by 1.6% from PhP11.9 trillion as of end-March-2018, equivalent to PhP188.3 billion.

Year-on-year, all bank types registered a positive growth. KBs registered the fastest expansion in domestic deposits at 11.0%, followed by RBs at 4.8% and TBs at 3.2%. KBs accounted for 90.7% of the industry domestic deposits while it was 7.9% for TBs and 1.4% for RBs (**Figure 1**).

On the other hand, the total domestic deposit accounts increased by 4.2 million, or 7.7%, from the 55.3 million accounts as of end-June 2017, to reach 59.6 million as of end-June 2018. RBs posted the highest annual growth in deposit accounts at 11.1%, followed by TBs and KBs at 7.4% and 7.1%, respectively (Table 2).

The country's five largest banks in terms of assets, accounted for more than half of the total domestic deposit amount and accounts in the Phil-

Figure 1. Deposit amount distribution by bank type

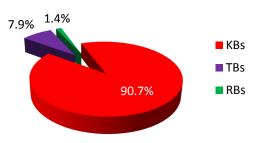
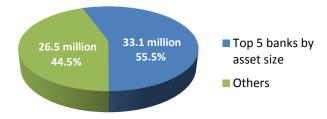


Figure 2. Deposit amount share of Top 5 banks by asset size



Figure 3. Deposit account share of Top 5 banks by asset size



ippine banking system (PBS), aggregating PhP7.0 trillion (**Figure 2**) and 33.1 million (**Figure 3**), respectively.

BY TYPE OF DEPOSITS

Savings and time deposits were the main sources of bank funds, which jointly accounted for 74.6% of the total domestic deposits, as of end-June 2018. Nearly half of the domestic deposits, equivalent to PhP5.7 trillion, were savings deposits. Time deposits reached PhP3.3 trillion, accounting for 27.4% of the total domestic deposits (**Figure 4**).

Combined demand and NOW² deposits totaled PhP2.9 trillion while long-term negotiable certificates of deposits (LTNCDs) reached PhP208.7 billion. Together, these deposit types accounted for 25.4% of the total domestic deposits.

In terms of growth rates, demand deposits and NOW accounts expanded the fastest on an annual basis at a rate of 13.2%, followed closely by time deposits (TD) and LTNCD at 11.6%. Savings deposits grew by 8.1% (Figure 5).

BY TYPE OF DEPOSITORS

Individuals, private corporations, and government were the largest groups of domestic depositors in the PBS (**Table 3**). Together, their aggregate domestic deposits totaled PhP11.3 trillion or 93.3% of the total domestic deposits (**Figure 6**).

The fastest growth in domestic deposit amount, however, was posted by trust department at a rate of 54.0, followed by government at 22.6%, and individuals at 7.9%. On the other hand, deposits from banks contracted by 26.2%.

Figure 4. Deposit amount by type of deposits, end-June 2018

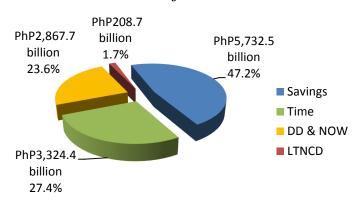


Figure 5. Deposit amount trend, by type of deposits, end-June 2017-2018

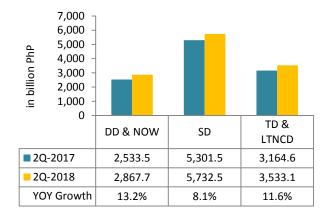


Figure 6. Deposit amount by type of depositor, end-June 2018

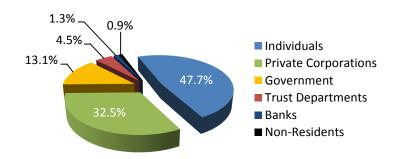


Table 3. Deposit amount and growth, by type of depositor, end-June 2017–2018

Depositor	Deposit amount (in b	illion PhP)	Share to tota	Growth	
Depositor	Jun-2017	Jun-2018	Jun-2017	Jun-2018	GIOWIII
TOTAL	11,003.0	12,133.4	100.0%	100.0%	10.3%
Individuals	5,367.0	5,792.4	48.8%	47.7%	7.9%
Private Corporations	3,670.3	3,945.1	33.4%	32.5%	7.5%
Government	1,293.9	1,586.9	11.8%	13.1%	22.6%
Trust Departments	353.0	543.7	3.2%	4.5%	54.0%
Banks	212.9	157.2	1.9%	1.3%	-26.2%
Non-Residents	105.9	108.1	1.0%	0.9%	2.1%

^{C.} Trust Department shall refer to the department, office, unit, group, division or any aggrupation which carries out the trust and other fiduciary business of a bank while Non-Residents refers to individuals or institutional units that have a center of economic interest outside the economic territory of the Philippines (Manual of Regulations for Banks Sec.X403-n: Financial Reporting Package for Banks updated as of 30 September 2017).

BY TYPE OF CURRENCY

Peso accounts comprised 83.3% of the total domestic deposits, reaching PhP10.1 trillion as of end-June 2018, 10.8% higher than its level as of end-June 2017 (**Table 4**). Meanwhile, foreign currency deposits, which comprised 16.7% of total domestic deposits, grew by 7.7% to reach PhP2.0 trillion as of end-June 2018.

Table 4. Deposit amount, by type of currency

Currency	Amount (in b	Growth		
Correlicy	Jun-2017	Jun-2018	rate	
TOTAL	11,003.0	12,133.4	10.3%	
Peso Accounts	9,123.7	10,109.4	10.8%	
FCDU/EFCDU ³	1,879.3	2,024.0	7.7%	

Figure 7. Deposit account, by size

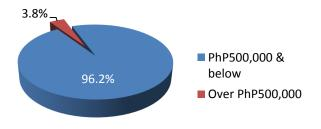
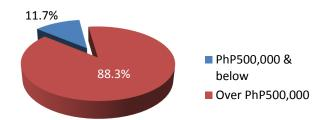


Figure 8. Deposit amount, by size



BY SIZE OF ACCOUNTS AND RISK EXPOSURES

Fully insured deposit accounts, or deposit accounts with balances within PDIC's maximum deposit insurance coverage (MDIC) of PhP500,000, comprised 96.2% of the total domestic deposit accounts (**Figure 7**) and represented 11.7% of the total domestic deposit amount (**Figure 8**). The amount of fully insured deposit accounts totaled PhP1.4 trillion, up by 10.5% from the previous year.

Meanwhile, domestic deposit accounts with balance of more than PhP500,000 accounted for 88.3% of the total domestic deposit amount but made up for only 3.8% of the total domestic deposit accounts. These deposit accounts are partially insured, which means that their estimated insured deposits are only up to the MDIC. The partially insured deposit amount of these accounts reached PhP1.1 trillion as of end-June 2018, representing an annual growth of 10.0%.

The estimated risk exposure to banks of the PDIC amounted to PhP2.6 trillion—the sum of fully insured and partially insured deposits—as of end-June 2018, 10.3% higher than its level as of end-June 2017 (**Table 5**). The estimated risk exposure represents 21.1% of the total domestic deposits.

ENDNOTES


- ¹ Domestic deposits exclude Islamic deposits and deposits in overseas branches of Philippine Banks.
- ² Negotiable Order of Withdrawal (NOW) Accounts refers to the interest-bearing savings deposit which are withdrawable by means of NOW (Source: Financial Reporting Package for Banks updated as of 31 December 2017).

Table 5. Deposit amount, by size of accounts and risk exposure

Deposit size	Jun-2017			Jun-2018				Growth rate		
Deposit size	Account	% to Total	Amount	% to Total	Account	% to Total	Amount	% to Total	Account	Amount
PhP500,000 & below	53.3	96.3%	1,290.0	11.7%	57.3	96.2%	1,425.6	11.7%	7.6%	10.5%
Over PhP500,000	2.1	3.7%	9,713.0	88.3%	2.3	3.8%	10,707.8	88.3%	10.0%	10.2%
Total deposits	55.3	100.0%	11,003.0	100.0%	59.6	100.0%	12,133.4	100.0%	7.7%	10.3%
Fully insured	53.3	96.3%	1,290.0	11.7%	57.3	96.2%	1,425.6	11.7%	7.6%	10.5%
Partially insured	2.1	3.7%	1,027.3	9.3%	2.3	3.8%	1,129.6	9.3%	10.0%	10.0%
Insured deposits	55.3	100.0%	2,317.3	21.1%	59.6	100.0%	2,555.2	21.1%	7.7%	10.3%

Note: Account in million, Amount in billion PhP; **Fully Insured Deposits** is the total deposit amount of accounts with balances of PhP500,000 and below; **Partially Insured Deposits** is the total deposit amount of the estimated insured portion (up to the PhP500,000) of accounts with balances that are higher than the MDIC.

This space intentionally blank



For queries and information, please contact the Officer in-Charge of the Bank Statistics Department at (632) 841-4000 local 4373 or by e-mail at bpmc@pdic.gov.ph.